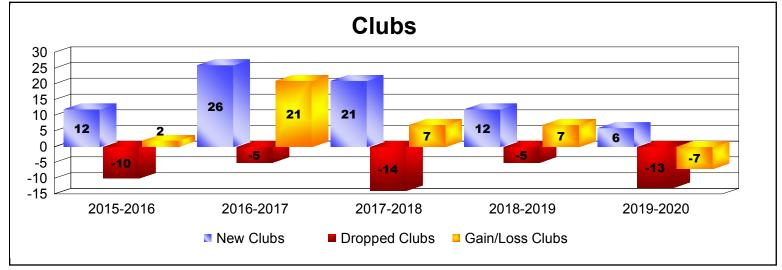
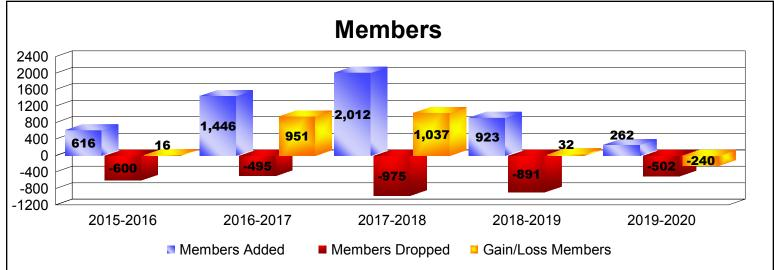
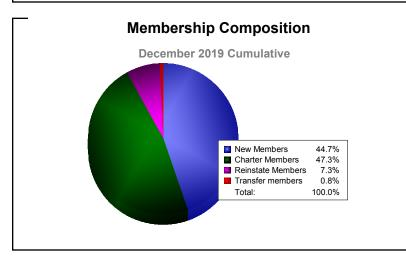
District 322 E

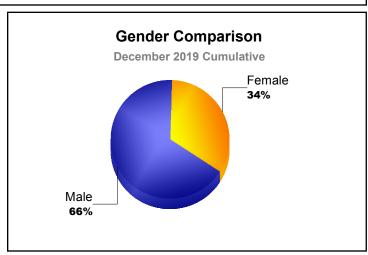
As of December 2019 Cumulative

Year	New Clubs	Dropped Clubs	Gain/ Loss Clubs	New Members	Charter Members	Reinstate Members	Transfer Members	Total Member Added	Total Members Dropped	Gain/ Loss Members
2015-2016	12	-10	2	178	363	72	3	616	-600	16
2016-2017	26	-5	21	562	792	87	5	1446	-495	951
2017-2018	21	-14	7	1224	682	91	15	2012	-975	1037
2018-2019	12	-5	7	459	376	83	5	923	-891	32
2019-2020	6	-13	-7	117	124	19	2	262	-502	-240
Average	15	-9	6	508	467	70	6	1052	-693	359









MBR0065 Page 1 of 1 1/6/2020 4:33:13AM